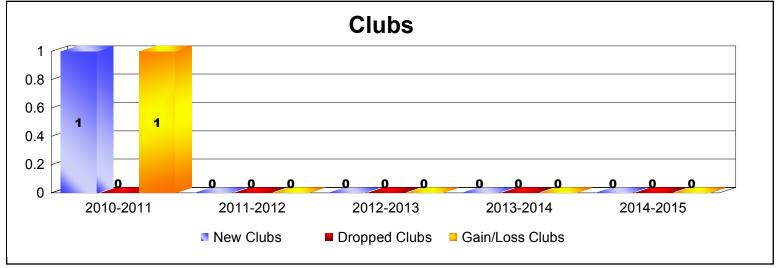
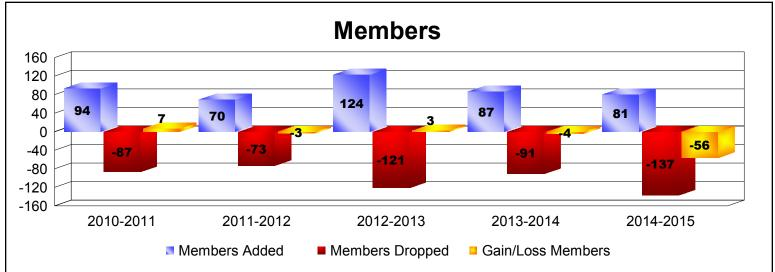
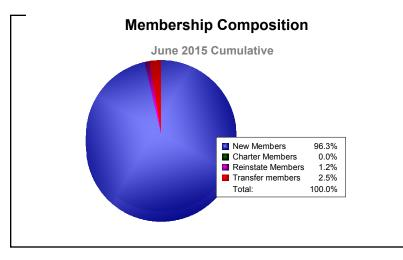
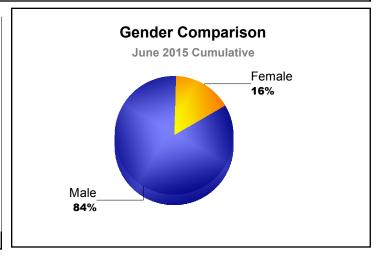
District 104C3 As of June 2015 Cumulative

Year	New Clubs	Dropped Clubs	Gain/ Loss Clubs	New Members	Charter Members	Reinstate Members	Transfer Members	Total Member Added	Total Members Dropped	Gain/ Loss Members
2010-2011	1	0	1	71	21	1	1	94	-87	7
2011-2012	0	0	0	49	0	0	21	70	-73	-3
2012-2013	0	0	0	118	0	2	4	124	-121	3
2013-2014	0	0	0	85	0	0	2	87	-91	-4
2014-2015	0	0	0	78	0	1	2	81	-137	-56
Average	0	0	0	80	4	1	6	91	-102	-11









MBR0065 Page 1 of 1 7/23/2015 9:11:33AM